
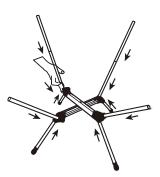
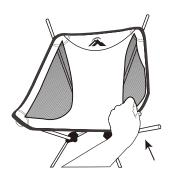
## TO SET UP



1. Remove the chair cover and frame from the carry bag.



2. Assemble the frame by opening the X-frame and inserting each pole into each open slot of the hub.



3. Place the front poles into front corner cover pockets.



4. Pull cover over frame placing the back poles into back corner pockets.

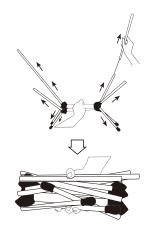


5. The chair is now ready to sit back and relax.

## TO PACK UP



1. Hold the pole and pull out chair cover from corner.



2. Close the X-frame, then pull out the poles from slots of hub.



3. Fold the chair cover in half, roll the frame into chair cover.



4. Place in carry bag.